

Spring Festival. Lunar New Year

Culture Craft - Paper Cutting

flat pattern version

剪紙。剪纸



Miss Panda Chinese Miss Panda Chinese Miss Panda Chinese

Chinese Lunar New Year paper cutting templated reprinted with permission from Taipei Confucius Temple. This Culture Craft resource is curated by Miss Panda Chinese for non-profit educational use only.




SPRING Mouse 1 Paper cutting template

Instruction:

- -print out the template.
- -tape or staple the template on a colored construction paper. RED is the lucky color for Chinese.
- -Cut the construction paper into a big square that matches with the template.
- -Fold the construction paper to a big triangle.
- -Tape the template on to the construction paper.
- -It is a symmetric pattern so make sure you can open up the paper after cutting and have a Complete Chinese character, Spring With a mouse head.

(English instruction and Template by MissPandaChinese.com)

Cultural Crafts created by ©2020 Miss Panda Chinese




Auspicious Mouse Paper cutting template

Instruction:

- -print out the template.
- -tape or staple the template on a colored construction paper. RED is the lucky color for Chinese.
- -Cut the construction paper into a big square that matches with the template.
- -Fold the construction paper to a big triangle.
- -Tape the template on to the construction paper.
- -It is a symmetric pattern so make sure you can open up the paper after cutting and have a Complete Chinese character, AUSPICIOUS With a mouse.

(English instruction and Template rearrangement Prepared by MissPandaChinese.com)

Chinese Paper cutting template ©2020Taipei Confucius Temple Reprint with permission 剪紙圖稿由台北孔廟提供 https://www.facebook.com/taipeiconfuciustemple/





BIG LUCK Mouse Paper cutting template

Instruction:

- -print out the template.
- -tape or staple the template on a colored construction paper.
- -Cut the construction paper into a big square that matches with the template.
- -Fold the construction paper to a big triangle.
- -Tape the template on to the construction paper.
- -It is a symmetric pattern so make sure you can open up the paper after cutting and have the full Design two Chinese characters, Big Luck with a mouse head.

(English instruction and Template rearrangement Prepared by MissPandaChinese.com)

Chinese Paper cutting template ©2020Taipei Confucius Temple Reprint with permission 剪紙圖稿由台北孔廟提供 https://www.facebook.com/taipeiconfuciustemple/





Peace and Safe
Paper cutting template

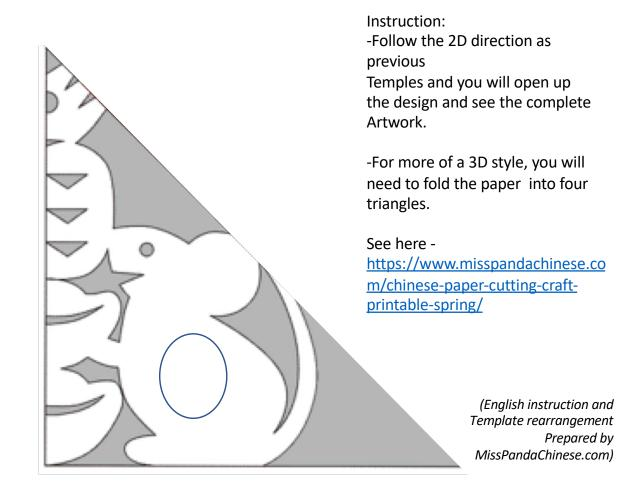
Instruction:

- -print out the template.
- -tape or staple the template on a colored construction paper.
- -Cut the construction paper into a big square that matches with the template.
- -Fold the construction paper to a big triangle.
- -Tape the template on to the construction paper.
- -It is a symmetric pattern so make sure you can open up the paper after cutting and have a Complete design that shows two Chinese characters, Peace Safe With a mouse head.

(English instruction and Template rearrangement Prepared by MissPandaChinese.com)

Chinese Paper cutting template ©2020Taipei Confucius Temple Reprint with permission剪紙圖稿由台北孔廟提供 https://www.facebook.com/taipeiconfuciustemple/





Chinese Paper cutting template ©2020Taipei Confucius Temple Reprint with permission 剪紙圖稿由台北孔廟提供 https://www.facebook.com/taipeiconfuciustemple/

Pineapple Gold and Mouse Paper cutting template



Pineapple Gold and Mouse Paper cutting template

Instruction:

-Follow the 2D direction as previous
Temples and you will open up the design and see the complete Artwork.

-For a 3D style, you will need to fold the paper into four triangles. See here -

https://www.misspandachinese.co m/chinese-paper-cutting-craftprintable-spring/

> (English instruction and Template rearrangement Prepared by MissPandaChinese.com)



Chinese Paper cutting template ©2020Taipei Confucius Temple Reprint with permission 剪紙圖稿由台北孔廟提供 https://www.facebook.com/taipeiconfuciustemple/